

22-23 Climate Survey for Students

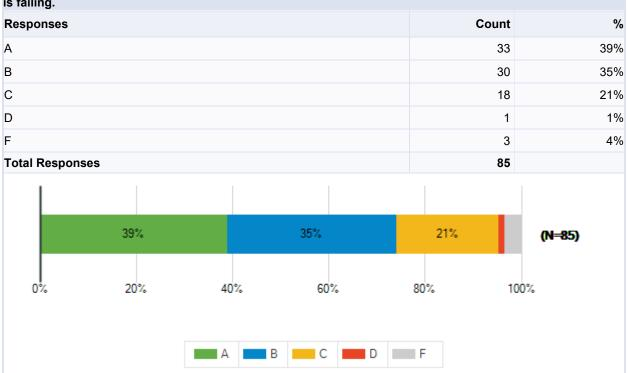
Survey Results

Long Elementary

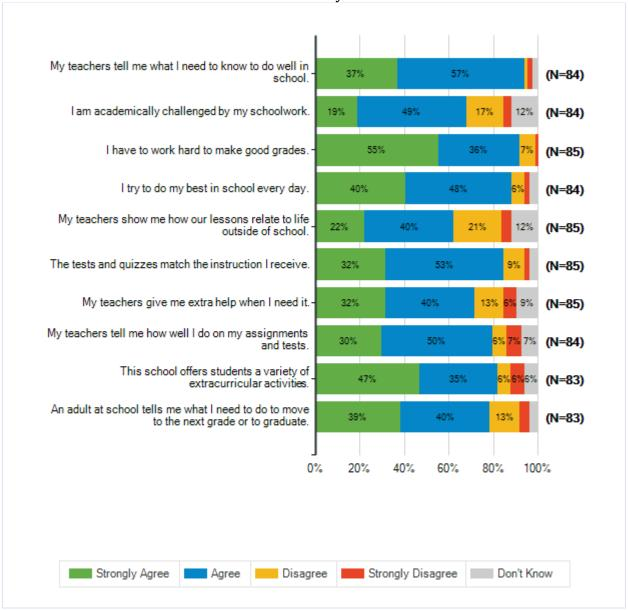
Lamar Consolidated ISD February 1 - March 21, 2023



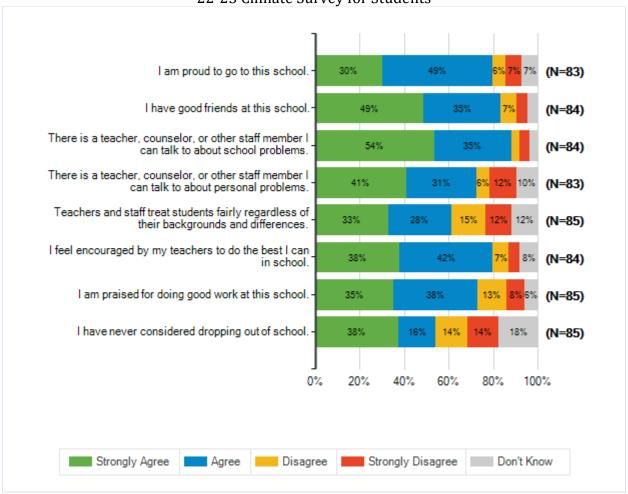
Students receive grades of A, B, C, D or F to report the quality of their work. What grade would you give the overall quality of the education at your school? On this scale, A represents outstanding, C is average and F is failing.



	bsp						
Ho	w strongly do you agree or d	lisagree wit	h each of th	e following sta	atements?		
		Strongly Agree	Agree	Disagree	Strongly Disagree	Don't Know	Total Responses
	My teachers tell me what I	31	48	1	2	2	
(a)	need to know to do well in school.	37%	57%	1%	2%	2%	84
	I am academically challenged	16	41	14	3	10	
(b)	by my schoolwork.	19%	49%	17%	4%	12%	84
	I have to work hard to make	47	31	6	1	0	
(c)	I have to work hard to make good grades.	55%	36%	7%	1%	0%	85
	I tour to along your book in policies	34	40	5	2	3	
(d)	I try to do my best in school every day.	40%	48%	6%	2%	4%	84
	My teachers show me how	19	34	18	4	10	
(e)	our lessons relate to life outside of school.	22%	40%	21%	5%	12%	85
	The tests and quizzes match	27	45	8	2	3	
(f)	the instruction I receive.	32%	53%	9%	2%	4%	85
	Musta a have give was auton	27	34	11	5	8	
(g)	My teachers give me extra help when I need it.	32%	40%	13%	6%	9%	85
	My teachers tell me how well	25	42	5	6	6	
(h)	I do on my assignments and tests.	30%	50%	6%	7%	7%	84
	This school offers students a	39	29	5	5	5	
(i)	variety of extracurricular activities.	47%	35%	6%	6%	6%	83
	An adult at school tells me	32	33	11	4	3	
(j)	what I need to do to move to the next grade or to graduate.	39%	40%	13%	5%	4%	83



&n	bsp						
Но	w strongly do you agree or d	lisagree wit	h each of th	e following sta	atements?		
		Strongly Agree	Agree	Disagree	Strongly Disagree	Don't Know	Total Responses
	Lam proud to go to this	25	41	5	6	6	
(a)	I am proud to go to this school.	30%	49%	6%	7%	7%	83
	I have good friends at this	41	29	6	4	4	
(b)	school.	49%	35%	7%	5%	5%	84
	There is a teacher, counselor,	45	29	3	4	3	
(c)	or other staff member I can talk to about school problems.	54%	35%	4%	5%	4%	84
	There is a teacher, counselor, or other staff member I can	34	26	5	10	8	
(d)	talk to about personal problems.	41%	31%	6%	12%	10%	83
	Teachers and staff treat students fairly regardless of	28	24	13	10	10	
(e)	their backgrounds and differences.	33%	28%	15%	12%	12%	85
	I feel encouraged by my	32	35	6	4	7	
(f)	teachers to do the best I can in school.	38%	42%	7%	5%	8%	84
	I am praised for doing good	30	32	11	7	5	
(g)	I am praised for doing good work at this school.	35%	38%	13%	8%	6%	85
	I have never considered	32	14	12	12	15	
(h)	dropping out of school.	38%	16%	14%	14%	18%	85

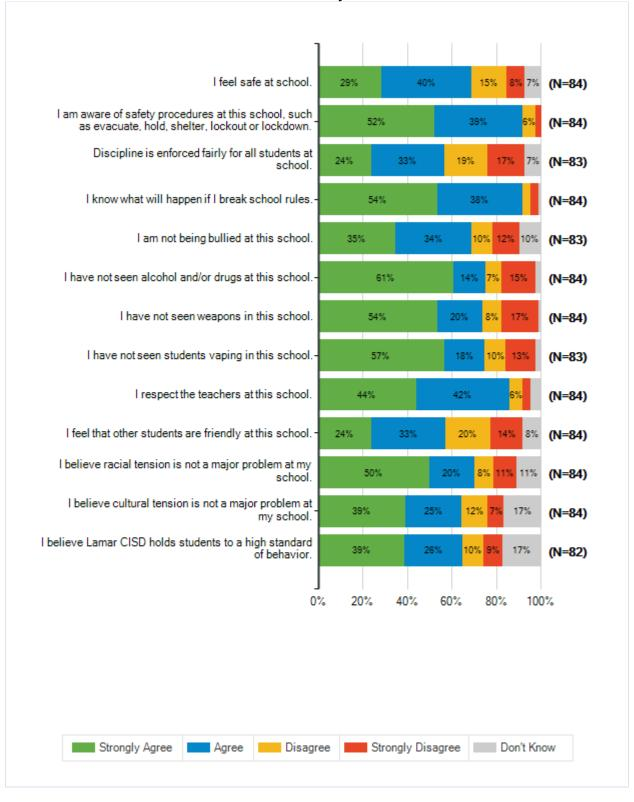


	nbsp		h h - C ()	£-11	-4		
Ho	ow strongly do you agree or d	lisagree wit Strongly Agree	Agree	Disagree	Strongly Disagree	Don't Know	Total Response
	I receive support that	21	39	7	3	15	
(a)	addresses my individual needs.	25%	46%	8%	4%	18%	85
	I receive the support I need to	37	29	9	5	4	
b)	prepare for the next grade level/life after high school.	44%	35%	11%	6%	5%	84
		23	45	8	5	3	
c)	My teacher(s) is/are available when needed.	27%	54%	10%	6%	4%	84
		21	39	12	6	6	
d)	I adapt to changes easily.	25%	46%	14%	7%	7%	84
		15	33	13	13	9	
(e)	I handle frustrations well.	18%	40%	16%	16%	11%	83
	I can complete all my	22	37	6	7	12	
(f)	assignments in a timely manner.	26%	44%	7%	8%	14%	84
	I receive support that addres	ed to prepare	for the next	25%	46%		(N=85) (N=84)
		evel/life after l					
	My teacher(s) is/ar	e available w	hen needed	27%	54%	10% 6%	(N=84)
	I	adapt to cha	nges easily	25%	46%	14% <mark>7%</mark> 7% ((N=84)
		l handle frust	rations well	18% 4	0% 16%	16% 11%	(N=83)
	I can complete all my assignr	ments in a tim	ely manner	26%	44%	<mark>7% 8%</mark> 14% ((N=84)
			0%	5 20% 4	40% 60%	80% 100%	
	Strongly Agree	Agree	Disagre	e Stron	gly Disagree	Don't Knov	v

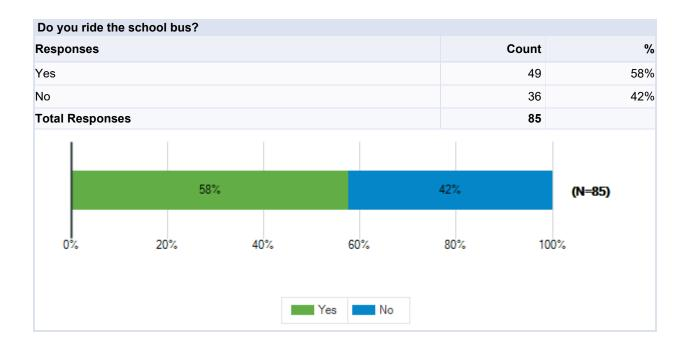
&r	nbsp						
Нс	ow strongly do you agree or d	lisagree with	each of the	following sta	tements?		
		Strongly Agree	Agree	Disagree	Strongly Disagree	Don't Know	Total Responses
	A principal, teacher, guidance counselor, or college &	0	0	0	0	0	
(a)	career facilitator has given me advice on how to apply for scholarships.	0%	0%	0%	0%	0%	0
	A principal, teacher, guidance counselor, or college & career facilitator has given	0	0	0	0	0	
(b)		0%	0%	0%	0%	0%	0
	A principal, teacher, guidance counselor, or college &	0	0	0	0	0	
(c)	career facilitator has explored post-high school career and education paths with me.	0%	0%	0%	0%	0%	0
	TI	here were n	o response	es to this qu	estion.		

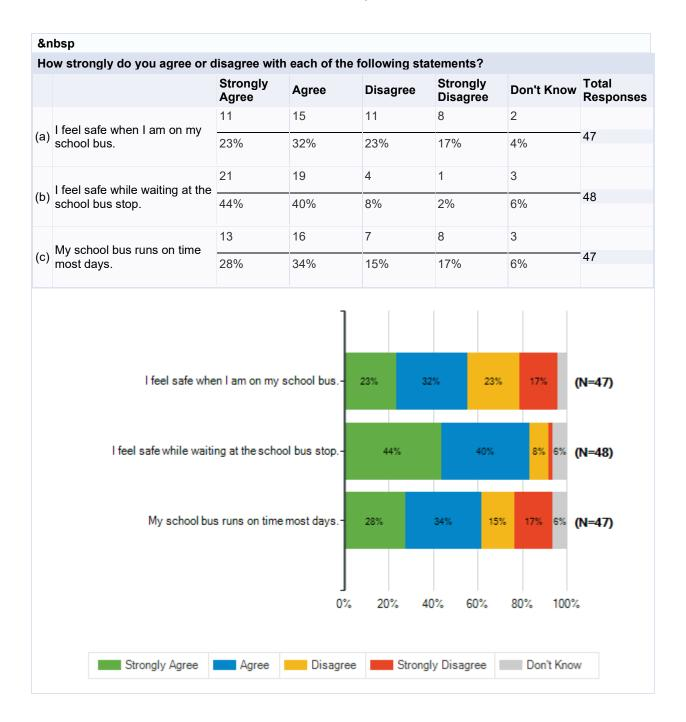
	w strongly do you agree or d	lisagree wit	h each of th	e following st	tatements?		
		Strongly Agree	Agree	Disagree	Strongly Disagree	Don't Know	Total Responses
		47	32	2	2	1	
a)	My parents/guardians ask me about my day at school.	56%	38%	2%	2%	1%	84
	My parents/guardians	17	32	17	14	4	
b)	participate in school activities with me.	20%	38%	20%	17%	5%	84
	My parents/guardians	31	30	10	6	7	
	communicate with my teachers about how I am doing in school.	37%	36%	12%	7%	8%	84
	My paranta/quardiana ar	33	37	2	9	4	
d)	other family members help me with my homework if I ask.	39%	44%	2%	11%	5%	85
	My parents/quardians ask me	e about my da	av at school	56%		38%	N=84)
	My parents/guardians ask me			56%		38%	N=84)
	My parents/guardians ask me My parents/guardians parti				38% 20		N=84) N=84)
	My parents/guardians parti	cipate in scho	ool activities with me.		38% 20 36%	% 17% (
	My parents/guardians partion My parents/guardians commabout l	cipate in scho unicate with now I am doir	ool activities with me. T my teachers ng in school. T eers help me	20%		% 17% (12% 7% 8% (N=84)
	My parents/guardians partion My parents/guardians commabout l	cipate in scho unicate with now I am doir family memb	ool activities with me. T my teachers ng in school. T eers help me	20% 37%	36%	% 17% (12% 7% 8% (N=84) N=84)
	My parents/guardians partion My parents/guardians commabout l	cipate in scho unicate with now I am doir family memb	ool activities with me. T my teachers ng in school. T eers help me	20% 37% 39%	36%	% 17% (12% 7% 8% (N=84) N=84) N=85)

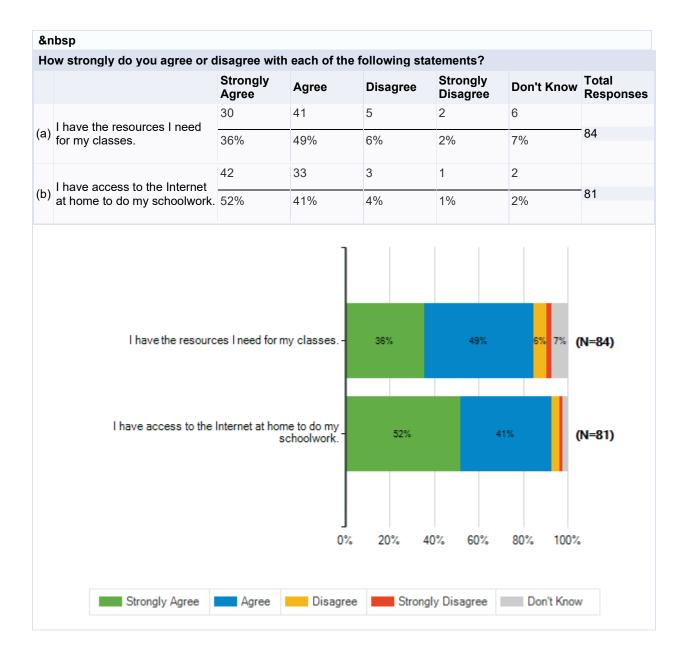
	bsp						
Но	w strongly do you agree or d	Strongly Agree	Agree	e following sta	Strongly Disagree	Don't Know	Total Responses
		24	34	13	7	6	посреносо
(a)	I feel safe at school.	29%	40%	15%	8%	7%	84
	I am aware of safety	44	33	5	2	0	
(b)	procedures at this school, such as evacuate, hold, shelter, lockout or lockdown.	52%	39%	6%	2%	0%	84
	Dissipling is suffered fairly	20	27	16	14	6	
(c)	Discipline is enforced fairly for all students at school.	24%	33%	19%	17%	7%	83
		45	32	3	3	1	
(d)	I know what will happen if I break school rules.	54%	38%	4%	4%	1%	84
		29	28	8	10	8	
(e)	I am not being bullied at this school.	35%	34%	10%	12%	10%	83
	I have not seen alcohol	51	12	6	13	2	
(f)	and/or drugs at this school.	61%	14%	7%	15%	2%	84
	I have not seen ween and in	45	17	7	14	1	
(g)	I have not seen weapons in this school.	54%	20%	8%	17%	1%	84
	I have not seen students	47	15	8	11	2	
(h)	vaping in this school.	57%	18%	10%	13%	2%	83
	I	37	35	5	3	4	
(i)	I respect the teachers at this school.	44%	42%	6%	4%	5%	84
	I fool that other atudents are	20	28	17	12	7	
(j)	I feel that other students are friendly at this school.	24%	33%	20%	14%	8%	84
	I believe racial tension is not	42	17	7	9	9	
(k)	a major problem at my school.	50%	20%	8%	11%	11%	84
	I believe cultural tension is	33	21	10	6	14	
(I)	not a major problem at my school.	39%	25%	12%	7%	17%	84
	I believe Lamar CISD holds	32	21	8	7	14	
(m)	students to a high standard of behavior.	39%	26%	10%	9%	17%	82

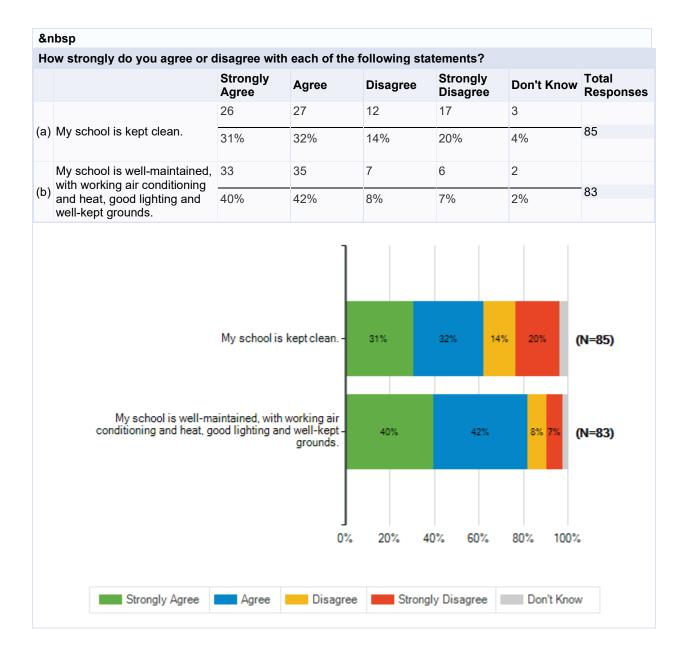


		Strongly	Agree	Disagree	Strongly	Don't Know	Total
	ell a teacher or other adult	Agree 31	30	10	Disagree 3	11	Responses
that that to he	someone is bullying me, person will do something elp.	36%	35%	12%	4%	13%	85
Stud	lanta hara maka it alaar	27	18	20	15	5	
that	lents here make it clear bullying is not tolerated.	32%	21%	24%	18%	6%	85
Tank	-h h it al	51	23	3	3	4	
that	chers here make it clear bullying is not tolerated.	61%	27%	4%	4%	5%	84
	If I tell a teacher or oth bullying me, that person v			36%	35%	12% 13% (N=85)
		will do sometl	hing to help. [*]	36% 32%	35% 21% 24%		N=85) N=85)
	bullying me, that person v	vill do sometl	llying is not tolerated.		21% 24%	18% 6% (•
	bullying me, that person v Students here make it	vill do sometl	hing to help. This is not tolerated.	32%	21% 24%	18% 6% (N=85)



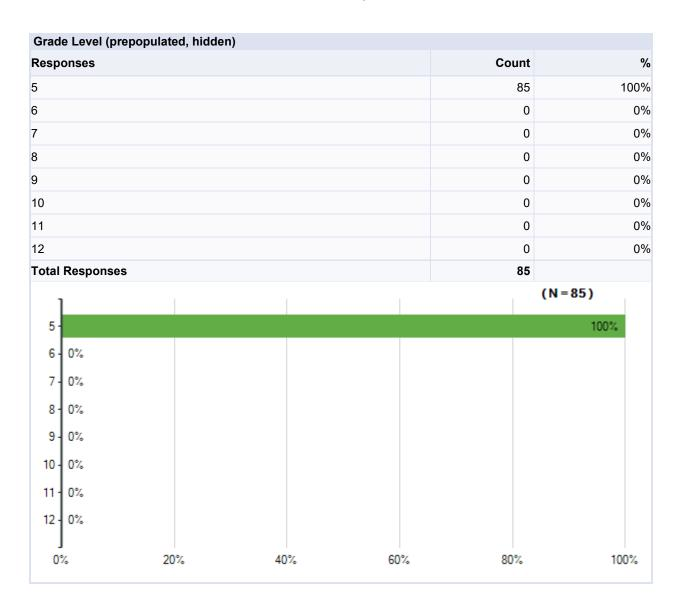


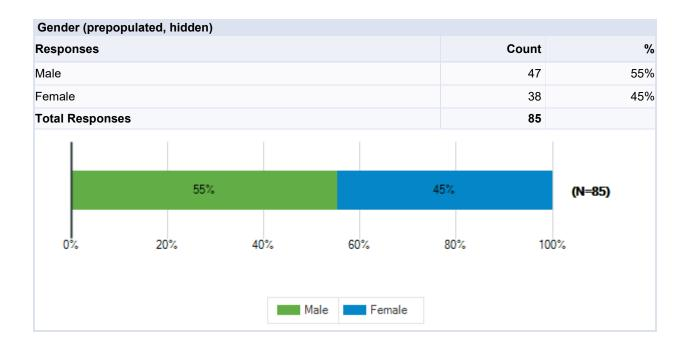


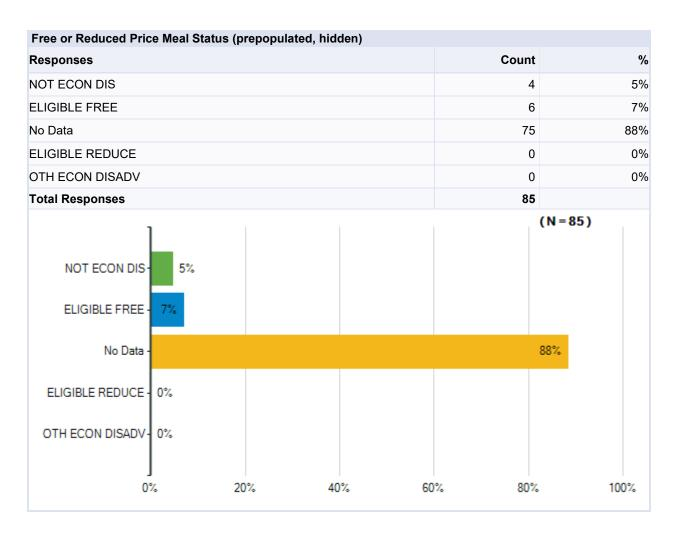


Overall Perceptions of Equity Thinking about Lamar CISD, how strongly do you agree or disagree with each of the following statements? **Strongly** Strongly **Total** Agree Disagree **Don't Know** Agree Disagree Responses 2 31 36 5 11 All students have equitable (a) access and opportunity to 85 36% 2% 42% 6% 13% succeed. 23 25 10 4 23 The district distributes (b) resources equitably to all 85 27% 29% 12% 5% 27% schools in the district. The campus equitably 31 30 3 2 19 represents students and (c) families of diverse 85 36% 35% 4% 2% 22% backgrounds. 28 23 2 6 24 (d) Curriculum materials are culturally diverse. 83 34% 28% 2% 7% 29% All students have equitable access and opportunity to 36% 42% 13% (N=85)succeed. The district distributes resources equitably to all 27% 27% (N=85)schools in the district. The campus equitably represents students and families 36% 22% (N=85)of diverse backgrounds. Curriculum materials are culturally diverse. -34% 29% (N=83)0% 20% 40% 60% 80% 100% Strongly Agree Disagree Strongly Disagree Don't Know Agree

Culture and Climate Thinking about your school, how strongly do you agree or disagree with each of the following statements? Strongly Strongly Agree Disagree **Don't Know** Agree Disagree Responses 44 25 2 2 10 School leaders and staff at (a) my school are welcoming to 83 53% 30% 2% 2% 12% families of all cultures. School leaders and staff at 21 3 3 43 14 my school are welcoming to 84 families of all economic 51% 25% 4% 4% 17% backgrounds. School leaders and staff at 41 28 3 2 10 my school are welcoming to (c) families of all 84 49% 33% 4% 2% 12% races/ethnicities. 44 26 2 1 11 School leaders and staff at (d) my school are welcoming to 84 52% 31% 2% 1% 13% families of all religions. 2 School leaders and staff at 47 24 3 7 my school are welcoming to families who speak 83 57% 29% 4% 2% 8% languages other than English. School leaders and staff at my school are welcoming to 53% 12% (N=83)families of all cultures. School leaders and staff at my school are welcoming to 51% (N=84)families of all economic backgrounds. School leaders and staff at my school are welcoming to 49% 12% (N=84)families of all races/ethnicities. School leaders and staff at my school are welcoming to 52% 31% 13% (N=84)families of all religions. School leaders and staff at my school are welcoming to 57% 29% (N=83)families who speak languages other than English. 0% 20% 40% 60% 80% 100% Strongly Agree Agree Disagree Strongly Disagree



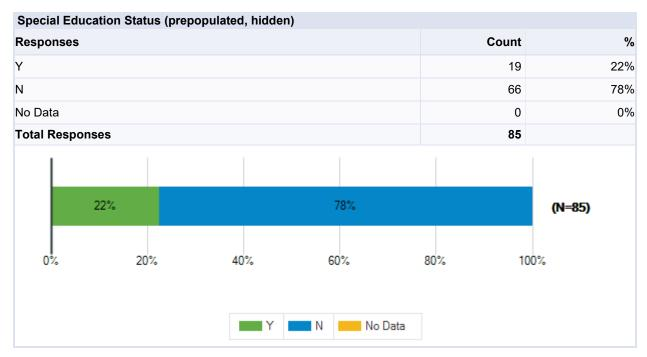


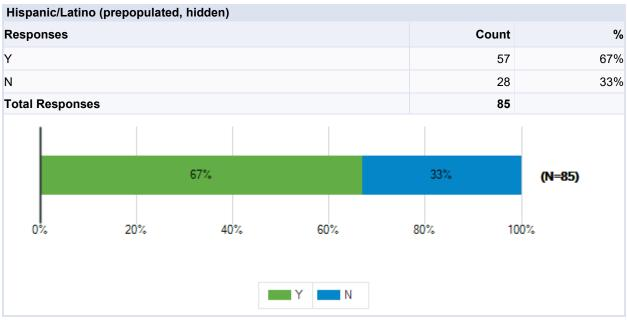


Language Spoken at Home(prepopulated, hidden) Responses	Count	%
AFRIKAANS	0	0%
AKAN	0	0%
ALBANIAN, TOSK	0	0%
AMHARIC	0	0%
ARABIC	0	0%
BALINESE		0%
	0	
BENGALI	0	0%
BOSNIAN	0	0%
BURMESE	0	0%
CAMBODIAN	0	0%
CANTONESE	0	0%
CEBUANO	0	0%
CHAOCHOW/TEOCHIU	0	0%
CHINESE	0	0%
CROATIAN	0	0%
CROW	0	0%
CZECH	0	0%
EFIK	0	0%
ENGLISH	62	73%
ESKIMO	0	0%
ESTONIAN	0	0%
ETHIOPIC	0	0%
EWE	0	0%
FARSI	1	1%
FINNISH	0	0%
FRENCH	0	0%
FUKIEN/HOKKIEN	0	0%
GERMAN	0	0%
GUJARATI	0	0%
HAINANESE	0	0%
HAITIAN-CREOLE	0	0%
HAKKA	0	0%
HAUSA	0	0%
HEBREW	0	0%
HINDI	1	1%
HUNGARIAN	0	0%
IBO/IGBO	0	0%
ILONGGO	0	0%

22 25 diffiate but vey for beautifies		
INDONESIAN	0	0%
ITALIAN	0	0%
JAPANESE	0	0%
KACHE	0	0%
KONKANI	0	0%
KOREAN	0	0%
KRIO	0	0%
KURDISH	0	0%
LAOTIAN	0	0%
LINGALA	0	0%
LITHUANIAN	0	0%
LUGANDA	0	0%
MALAY	0	0%
MALAYALAM	0	0%
MANDARIN	0	0%
MANDE	0	0%
MARATHI	0	0%
NATIVE AMERICAN LANGUAGES	0	0%
NEPALI	0	0%
NORWEGIAN	0	0%
No Data	0	0%
ORIYA	0	0%
OTHER LANGUAGES	0	0%
PANJABI	0	0%
PASHTO	0	0%
PILIPINO	0	0%
POLISH	0	0%
PORTUGUESE	0	0%
RUSSIAN	0	0%
SAMOAN	0	0%
SERBIAN	0	0%
SHANGHAI	0	0%
SHONA	0	0%
SIKKIMESE	0	0%
SINDHI	0	0%
SINHALESE	0	0%
SOMALI	0	0%
SOTHO	0	0%
SPANISH	21	25%
SWAHILI	0	0%
SWEDISH	0	0%

TAIWANESE/FORMOSAN/MIN NAN	0	0%
TAMIL	0	0%
TELUGU	0	0%
THAI	0	0%
TIBETAN	0	0%
TIGRINYA	0	0%
TIWA	0	0%
TURKISH	0	0%
UKRAINIAN	0	0%
URDU	0	0%
VIETNAMESE	0	0%
YORUBA	0	0%
Total Responses	85	





Race/Ethnicity (prepopulated, hidden)					
Responses			Coun	t	%
White			5	7	67%
Asian			;	3	4%
American Indian or Alaskan Native				3	4%
Black or African American			2	2	26%
Native Hawaiian or Other Pacific Islander				0	0%
Total Responses			8	5	
Asian - 4% American Indian or Alaskan Native - 4% Black or African American - 0%	26%		67%	(N = 85	
0%	20%	40%	60%	80%	100%

